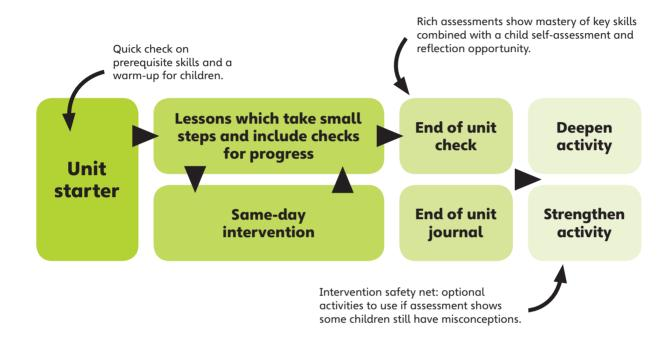
The Power Maths teaching model


At the heart of *Power Maths* is a clearly structured teaching and learning process that helps you make certain that every child masters each maths concept securely and deeply. For each year group, the curriculum is broken down into core concepts, taught in units. A unit divides into smaller learning steps – lessons. Step by step, strong foundations of cumulative knowledge and understanding are built.



Unit starter

Each unit begins with a unit starter, which introduces the learning context along with key mathematical vocabulary, structures and representations.

- The Textbooks include a check on readiness and a warm-up task for children to complete.
- Your Teacher Guide gives support right from the start on important structures and representations, mathematical language, common misconceptions and intervention strategies.
- Unit-specific videos develop your subject knowledge and insights so you feel confident and fully equipped to teach each new unit. These are available via the online subscription.



Lesson

Once a unit has been introduced, it is time to start teaching the series of lessons.

- Each lesson is scaffolded with Textbook and Practice Book activities and always begins with a Power Up activity (available via online subscription).
- Power Maths identifies lesson by lesson what concepts are to be taught.
- Your Teacher Guide offers lots of support for you to get the most from every child in every lesson. As well as highlighting key points, tricky areas and how to handle them, you will also find question prompts to check on understanding and clarification on why particular activities and questions are used.

Same-day intervention


Same-day interventions are vital in order to keep the class progressing together. Therefore, *Power Maths* provides plenty of support throughout the journey.

- Intervention is focused on keeping up now, not catching up later, so interventions should happen as soon as they are needed.
- Practice questions are designed to bring misconceptions to the surface, allowing you to identify these easily as you circulate during independent practice time.
- Child-friendly assessment questions in the Teacher Guide help you identify easily which children need to strengthen their understanding.

End of unit check and journal

At the end of a unit, summative assessment tasks reveal essential information on each child's understanding. An End of unit check in the Pupil Textbook lets you see which children have mastered the key concepts, which children have not and where their misconceptions lie. The Practice Book includes an End of unit journal in which children can reflect on what they have learned. Each unit also offers Strengthen and Deepen activities, available via the online subscription.

The Teacher Guide offers support with handling misconceptions. The End of unit check presents six to nine multiple-choice questions. These questions are designed to reveal misconceptions and help you target areas that need strengthening.



The End of unit journal is an opportunity for children to test out their learning and reflect on how they feel about it. Tackling the 'journal' problem reveals whether a child understands the concept deeply enough to move on to the next unit.

In KS2, the End of unit assessment will also include one SATs-style question.

